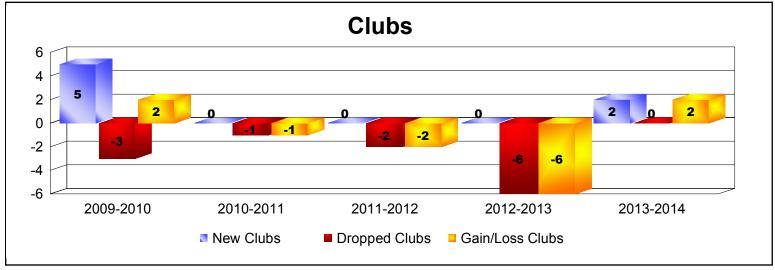
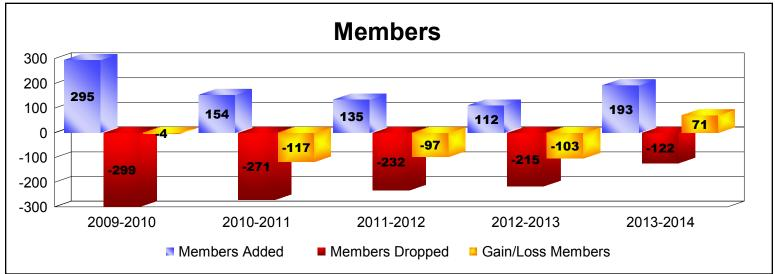
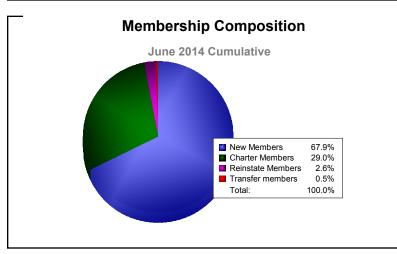
District 2 A3

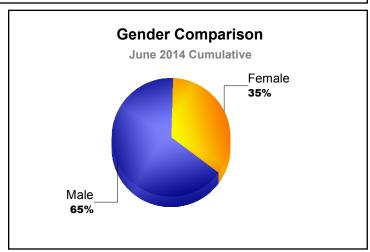
As of June 2014 Cumulative

Year	New Clubs	Dropped Clubs	Gain/ Loss Clubs	New Members	Charter Members	Reinstate Members	Transfer Members	Total Member Added	Total Members Dropped	Gain/ Loss Members
2009-2010	5	-3	2	113	169	8	5	295	-299	-4
2010-2011	0	-1	-1	137	0	16	1	154	-271	-117
2011-2012	0	-2	-2	122	0	8	5	135	-232	-97
2012-2013	0	-6	-6	100	0	7	5	112	-215	-103
2013-2014	2	0	2	131	56	5	1	193	-122	71
Average	1	-2	-1	121	45	9	3	178	-228	-50









MBR0065 Page 1 of 1 9/2/2014 12:28:14PM